3Q22 Capital, Credit Quality and Funding Update

This document should be read in conjunction with Westpac's June 2022 Pillar 3 Report. Contents principally covers and compares the 3Q22 and 1H22 quarterly average periods unless otherwise stated. All amounts are in Australian dollars.

FOR THE 3 MONTHS ENDED 30 JUNE 2022

WESTPAC BANKING CORPORATION ABN 33 007 457 141





Capital

- CET1 capital ratio 10.75% at Jun-22 (11.33% at Mar-22) lower from dividend payment (45 bps), higher risk-weighted assets (RWA, 42 bps) and higher capital deductions
- RWA up \$18.0bn or 3.9% in 3Q22, mostly from higher interest rate risk in the banking book (IRRBB) RWA
- Pro forma¹ CET1 capital ratio 11.00%



Credit quality

- Provision cover little changed. Total provisions to credit RWAs
 1.25%, down 5bps over the quarter
- Credit quality improved, stressed assets to TCE 1.06%, 4bps lower than Mar-22
- Mortgage 90+ day delinquencies improved Australia 0.83% (down 5bps), New Zealand 0.28% (down 2bps)



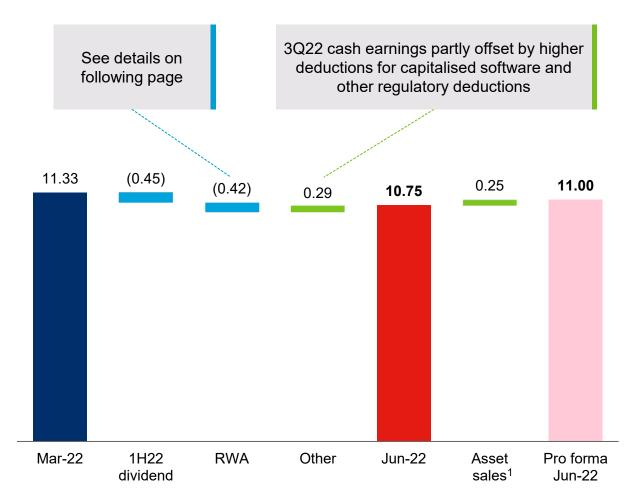
Funding and liquidity

- Funding and liquidity strong. LCR 130% and NSFR 123%
- Deposit to loan ratio 83.1%, compared to 83.5% at Mar-22

1 Reflecting divestments of Westpac Life Insurance, 17bps, (completed 1 August 2022) and Superannuation and Advance Asset Management Limited (AAML) businesses, 8bps, (sales have been announced but are not yet completed).



Level 2 CET1 capital ratio movements (%)



Key capital ratios (%)	Sep-21	Mar-22	Jun-22
Level 2 CET1 capital ratio	12.32	11.33	10.75
Additional Tier 1 capital ratio	2.33	2.08	2.02
Tier 1 capital ratio	14.65	13.41	12.77
Tier 2 capital ratio	4.21	4.30	4.40
Total regulatory capital ratio	18.86	17.71	17.17
Risk weighted assets (RWA) (\$bn)	437	460	478
Leverage ratio	5.99	5.60	5.35
Level 1 CET1 capital ratio ²	12.59	11.23	10.59
Internationally comparable ratios ³			
Leverage ratio (internationally comparable)	6.6	6.1	5.8
CET1 capital ratio (internationally comparable)	18.2	17.4	17.1

¹ Reflecting divestments of Westpac Life Insurance, 17bps, (completed 1 August 2022) and Superannuation and AAML businesses, 8bps, (sales have been announced but are not yet completed). 2 The difference between the Level 1 CET1 capital ratio and Level 2 CET capital ratio is mainly due to APRA's treatment of the equity investment in Westpac New Zealand Limited under APS111. 3 Internationally comparable methodology aligns with the APRA study titled 'International Capital Comparison Study' dated 13 July 2015.



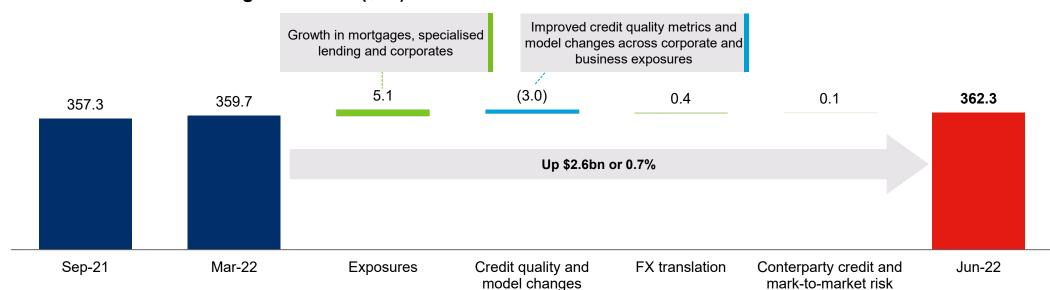
Risk weighted assets (RWA) (\$bn)



Commentary

- RWA up \$18.0bn over 3Q22
- IRRBB RWA up \$15.8bn (37bps impact on capital) mainly from a higher regulatory embedded loss from increased market interest rates. An embedded loss occurs as Westpac's equity is invested over a three year investment horizon compared to the regulatory investment term of one year
- Credit RWA increased \$2.6bn (6bps impact on capital) mainly from higher exposures across residential mortgages, specialised lending and corporates

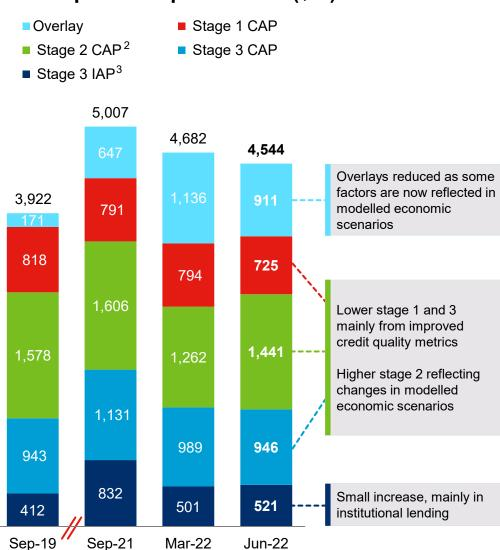
Movement in credit risk weighted assets (\$bn)





Impairment provision coverage remains strong.

Total impairment provisions¹ (\$m)



Provision coverage

	Mar-21	Sep-21	Mar-22	Jun-22
Provisions to credit RWA	159bps	140bps	130bps	125bps
Provisions to TCE	51bps	44bps	40bps	38bps
IAP to impaired assets	47%	54%	48%	51%

Forecasts used in base case economic scenario⁴

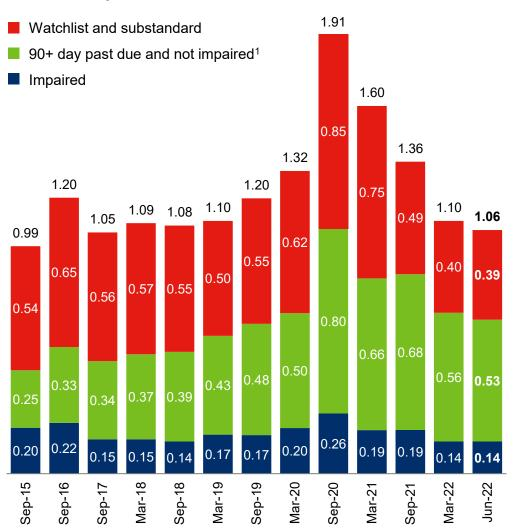
	At Mar 2022	At Jun 2022	
Forecast period	2022	2022	2023
GDP growth	5.5%	4.0%	2.0%
Unemployment	3.8%	3.3%	3.5%
Residential property price increase/(decrease) ⁵	1.6%	(5.2%)	(7.8%)

¹ Includes provisions for debt securities. 2 CAP is Collectively Assessed Provision. 3 IAP is Individually Assessed Provision. 4 Forecast provided by Westpac Economics as at 7 June 2022. GDP and residential property price growth is annual growth to December each year. Unemployment rate forecast is at year end. 5 Residential house price assumptions used in our modelling are from Westpac Economics but may not be identical to other published data due to timing and rolling averages.

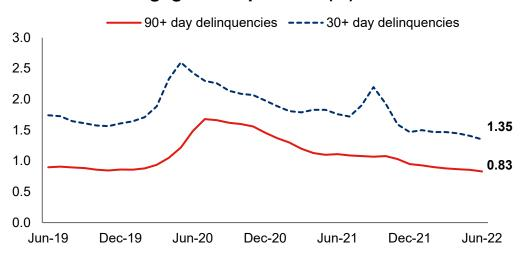


Credit quality metrics improved, stressed exposures down 4bps.

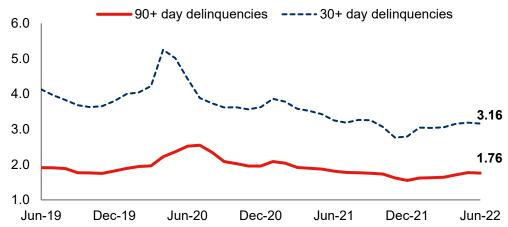
Stressed exposures as a % of TCE



Australian mortgage delinquencies (%)



Australian consumer finance delinquencies² (%)

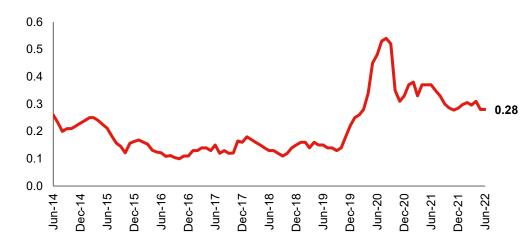


¹ Facilities 90 days or more past due date not impaired. These facilities, while in default, are not treated as impaired for accounting purposes. 2 Consumer finance includes personal loans, overdrafts, credit cards and auto loans.

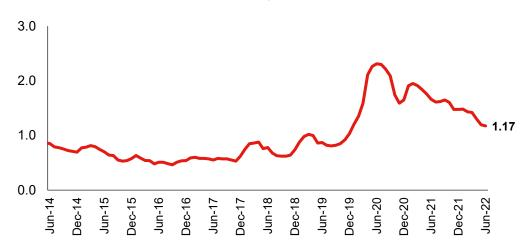


New Zealand credit quality stable.

Mortgage 90+ day delinquencies (%)

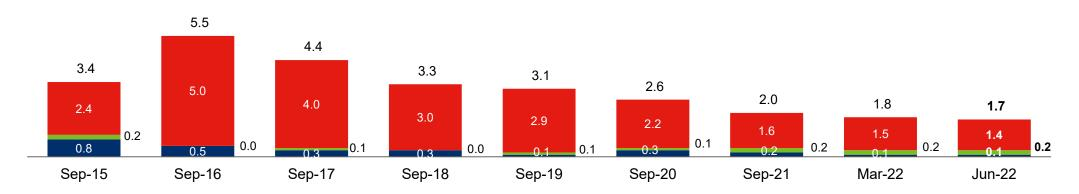


Unsecured consumer 90+ day delinquencies (%)



Business stressed exposures as a % of New Zealand business TCE

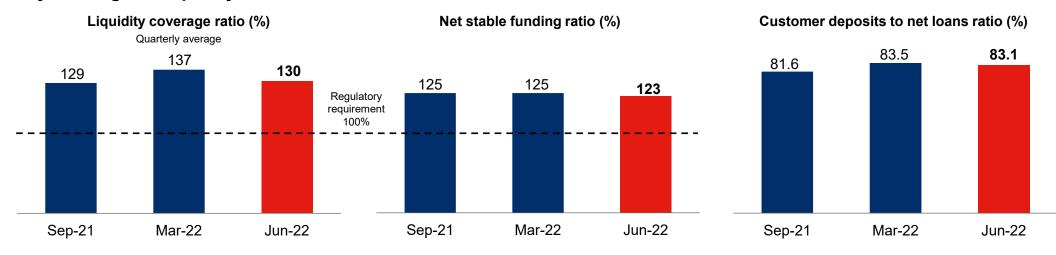
■ Watchlist & substandard ■ 90+ day past due and not impaired ■ Impaired



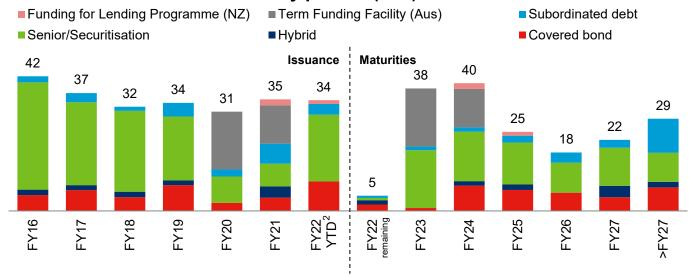


Funding and liquidity remain strong.

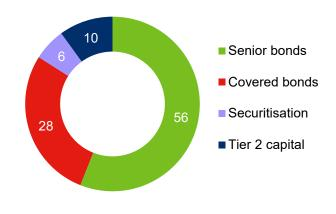
Key funding and liquidity measures



Term debt issuance and maturity profile¹ (\$bn)



Term issuance to 30 June 2022³ (%)



¹ Based on residual maturity and FX spot currency translation. Includes all debt issuance with contractual maturity greater than 13 months excluding US Commercial Paper and Yankee Certificates of Deposit. Contractual maturity date for hybrids and callable subordinated instruments is the first scheduled conversion date or call date for the purposes of this disclosure. Perpetual sub-debt has been included in >FY27 maturity bucket. Maturities exclude securitisation amortisation. 2 Year to date to 30 June 2022. 3 Data excludes Funding for Lending Programme.



Contact us.

Andrew Bowden

General Manager Investor Relations

Louise Coughlan

Head of Ratings Agencies and Analysis

Rebecca Plackett

Director, Corporate Reporting and ESG

James Wibberley

Senior Analyst Investor Relations

Jacqueline Boddy

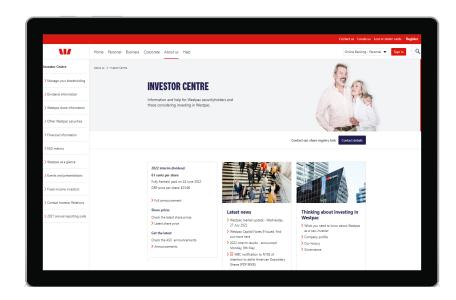
Head of Debt Investor Relations

Andrea Jaehne

Director, Ratings Agencies and Analysis

Arthur Petratos

Manager, Shareholder Services



Investor Relations Contact

For all matters relating to Westpac's strategy, performance and results



+61 2 8253 3143



investorrelations@westpac.com.au



westpac.com.au/investorcentre

Share Registry Contact

For all shareholding enquiries relating to:

- Address details and communication preferences
- Updating bank account details, and participation in the dividend reinvestment plan



1800 804 255



westpac@linkmarketservices.com.au



investorcentre.linkmarketservices.com.au



Disclaimer.

Disclaimer

The material contained in this presentation is intended to be general background information on Westpac Banking Corporation (Westpac) and its activities.

The information is supplied in summary form and is therefore not necessarily complete. It is not intended that it be relied upon as advice to investors or potential investors, who should consider seeking independent professional advice depending upon their specific investment objectives, financial situation or particular needs. The material contained in this presentation may include information derived from publicly available sources that have not been independently verified. No representation or warranty is made as to the accuracy, completeness or reliability of the information.

All amounts are in Australian dollars unless otherwise indicated.

Unless otherwise noted, financial information in this presentation is presented on a cash earnings basis. Cash earnings is a non-GAAP measure. Refer to Westpac's 2022 Interim Financial Results (incorporating the requirements of Appendix 4D) for the six months ended 31 March 2022 available at www.westpac.com.au for details of the basis of preparation of cash earnings. Refer to Westpac's 2022 Interim Financial Results Presentation and Investor Discussion Pack for an explanation of cash earnings and a reconciliation of reported net profit to cash earnings.

This presentation contains statements that constitute "forward-looking statements" within the meaning of Section 21E of the US Securities Exchange Act of 1934. Forward-looking statements are statements about matters that are not historical facts. Forward-looking statements appear in a number of places in this presentation and include statements regarding our intent, belief or current expectations with respect to our business and operations, macro and micro economic and market conditions, results of operations and financial condition, including, without limitation, future loan loss provisions, financial support to certain borrowers, indicative drivers, forecasted economic indicators and performance metric outcomes.

We use words such as 'will', 'may', 'expect', 'indicative', 'intend', 'seek', 'would', 'should', 'continue', 'plan', 'estimate', 'anticipate', 'believe', 'probability', 'risk', 'aim', 'outlook', 'forecast' or other similar words to identify forward-looking statements. These forward-looking statements reflect our current views with respect to future events and are subject to change, certain risks, uncertainties and assumptions which are, in many instances, beyond our control, and have been made based upon management's expectations and beliefs concerning future developments and their potential effect upon us. There can be no assurance that future developments will be in accordance with our expectations or that the effect of future developments on us will be those anticipated. Actual results could differ materially from those which we expect, depending on the outcome of various factors. Factors that may impact on the forward-looking statements made include, but are not limited to, those described in the section titled 'Risk factors' in Westpac's 2022 Interim Financial Results (incorporating the requirements of Appendix 4D) for the six months ended 31 March 2022 available at www.westpac.com.au. When relying on forward-looking statements to make decisions with respect to us, investors and others should carefully consider such factors and other uncertainties and events. Except as required by law, we assume no obligation to update any forward-looking statements contained in this presentation, whether as a result of new information, future events or otherwise, after the date of this presentation.

